Signature Designs



Bathroom Fittings Series ET

Elmar Thome



A series of bathroom fittings. Elmar Thome imagined these fittings as small pieces of minimalist sculpture, whose function becomes evident within the context in which they are used.



Elmar Thome Hook n°1 Series ET





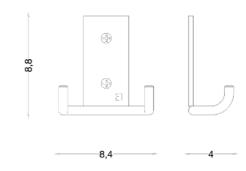




Material: Stainless steel AISI 304

Finishes: Electropolished and lacquered stainless steel

Dimensions: 8.4 x 4 x 8.8 cm.





Hook n°2 Series ET Elmar Thome





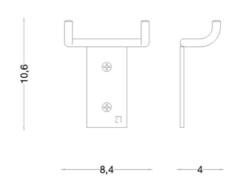




Material: Stainless steel AISI 304

Finishes: Electropolished and lacquered stainless steel

Dimensions: 8.4 x 4 x 10.6 cm.





Elmar Thome Hook n°3 Series ET





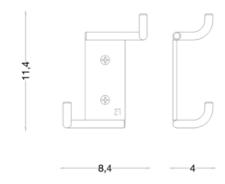




Material: Stainless steel AISI 304

Finishes: Electropolished and lacquered stainless steel

Dimensions: 8.4 x 4 x 11.4 cm.











Elmar Thome Hook n°4 Series ET





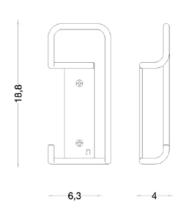




Material: Stainless steel AISI 304

Finishes: Electropolished and lacquered stainless steel

Dimensions: $6.3 \times 4 \times 18.8 \text{ cm}$.









Roll holder n°5 Series ET Elmar Thome

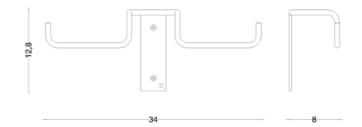




Material: Stainless steel AISI 304

Finishes: Electropolished and lacquered stainless steel

Dimensions: 34 x 8 x 12.8 cm.











Roll holder n°6 Series ET Elmar Thome

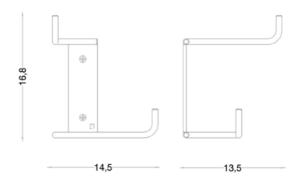




Material: Stainless steel AISI 304

Finishes: Electropolished and lacquered stainless steel

Dimensions: 14.5 x 13.5 x 16.8 cm.









Towel rail with hooks n°7 Series ET

Elmar Thome




Material: Stainless steel AISI 304

Finishes: Electropolished and lacquered stainless steel

Dimensions: $44 \times 7.1 \times 9.6 \text{ cm}$.








Handle n°8 Series ET Elmar Thome





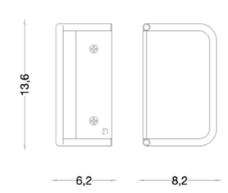




Material: Stainless steel AISI 304

Finishes: Electropolished and lacquered stainless steel

Dimensions: 6.2 x 8.2 x 13.6 cm.







Towel rail n°9 Series ET Elmar Thome





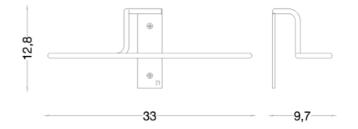




Material: Stainless steel AISI 304

Finishes: Electropolished and lacquered stainless steel

Dimensions: $33 \times 9.7 \times 12.8 \text{ cm}$.










Double Towel rail perpendicular n°10 Series ET

Elmar Thome

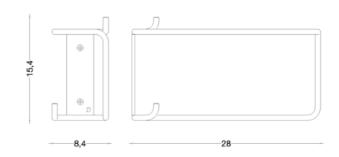




Material: Stainless steel AISI 304


Finishes: Electropolished and lacquered stainless steel

Dimensions: 8.4 x 28 x 15.4 cm.











Shelf n°11 Series ET Elmar Thome









Material: Stainless steel AISI 304

Finishes: Electropolished and lacquered stainless steel

Dimensions: 37 x 12.2 x 14.4 cm.







Double Towel rail with hooks n°12 Series ET

Elmar Thome






Material: Stainless steel AISI 304

Finishes: Electropolished and lacquered stainless steel

Dimensions: 60 x 14 x 15.4 cm.









Elmar Thome Shelf n°13 Series ET







Material: Stainless steel AISI 304

Finishes: Electropolished and lacquered stainless steel

Dimensions: 58.6 x 11.8 x 7.2 cm.









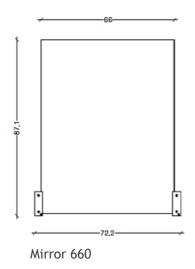
Mirrors

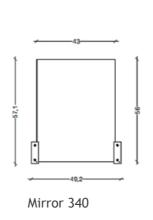


Individual Mirrors Series ET

Elmar Thome









Material: Stainless steel AISI 304 fixing.
Silver mirror backed with an anodized aluminium plate

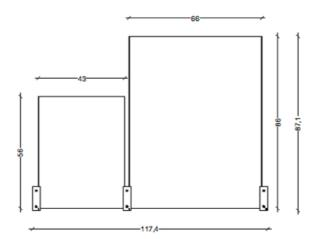
Finishes: Lacquered and electropolished stainless steel



Mirrors 430-660 Series ET

Elmar Thome







Material: Stainless steel AISI 304 fixing.
Silver mirror backed with an anodized aluminium plate

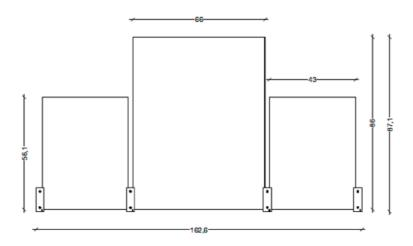
Finishes: Lacquered and electropolished stainless steel



Mirrors 430-660-430 Series ET

Elmar Thome






Material: Stainless steel AISI 304 fixing. Silver mirror backed with an anodized aluminium plate

Finishes: Lacquered and electropolished stainless steel







Llum Mirror Mireia Riera



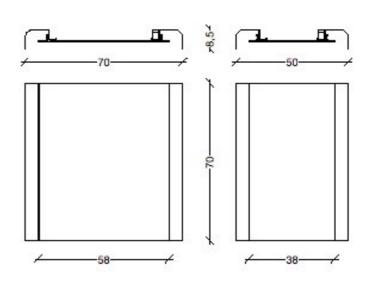


"Una idea tan simple como luminosa."

The idea of a mirror and wall lamp in one - so simple yet perfect

Delta de Oro, Adi-Fad 1975





White epoxy painted steel plate.

Silver mirror backed with an anodized aluminum plate.

Built-in electrical fittings, led 65 cm. x 2 units.

LLE FLEX G1 8x4800 26W-2500lm/m 930 EXC. 3,000 K. Life-time 50,000 hours.

Dimensions mirrors: 58 x 70 cm. y 38 x 70 cm.

Home Furniture



Galant Pep Bonet

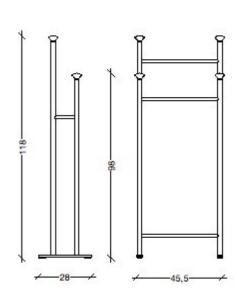




Galant is a free-standing and portable valet stand or towel horse.








Materials: Lacquered solid Pine wood.

Varnished solid Beech wood.

Varnished solid Sapele wood.

Dimensions: 45.5 x 28 x 118 cm.





Lighting



A sculptural form by Elmar Thome designed to function as a table lamp. The materials and techniques utilized in its production remind us of Thome's desire to create products that withstand the passage of time.



Toma Lamp Elmar Thome

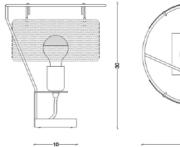


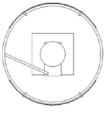






Material: Stainless steel AISI 304. (Structure and screens)
Steel. (Base)
E-27 60W spherical mirrored light bulb











Estigma Edicions, S.L. Sant Agustí, n°5 1-B 08012 Barcelona Spain

info@sic97.com www.sic97.com

+34 607 866 019









